sunwater

Lower Fitzroy Water Supply Scheme

Scheme Summary

Irrigation pricing proposal

1 July 2025 to 30 June 2029

Context

Lower Fitzroy Water Supply Scheme (Lower Fitzroy) prices were set (gazetted) for the period 2020-21 through to 2024-25 (current period) via Rural Pricing Direction Notices issued by the Queensland Treasurer in 2020¹, 2021² and 2023³.

In early 2023, the Queensland Government directed the Queensland Competition Authority (the QCA) to recommend prices for Lower Fitzroy irrigation services for the next price path period, covering **1 July 2025 to 30 June 2029**.

This scheme level summary forms part of Sunwater's submission to the QCA and provides irrigation customers with an overview of our proposal. It should be read in conjunction with the complete submission and includes:

- proposed prices and their basis
- engagement with customers, their feedback and how it was addressed

- operating and renewals expenditure forecasts
- the overall revenue requirement.

Entitlements and usage

Lower Fitzroy holds total water access entitlements (WAE) of 28,621ML (**Figure 1**). Most entitlements are high priority and are held by the Stanwell power station.

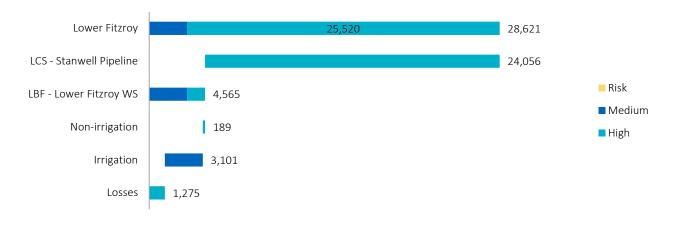
Long-term (20-year) average annual usage in the scheme is 18,600ML per annum. This is equivalent to 65.0 per cent of total WAE, down from 66.4 per cent at the time of the last irrigation pricing review.

Losses in this scheme are associated with the Stanwell pipeline and high priority entitlements.

Tariff groups

Lower Fitzroy has a single irrigation tariff group.





Sunwater Rural Water Pricing Direction Notice (No. 1) 2021

Queensland Government Gazette No. 67 (July 2020)
 Sunwater Rural Water Pricing Direction Notice (No. 1) 2020
 Queensland Government Gazette No. 25 (June 2021)

³ Queensland Government Gazette No. 54 (March 2021) Sunwater Irrigation Water Pricing Direction Notice (No. 1) 2023

Proposal in summary

During engagement with scheme customers, Sunwater outlined proposed operating costs and renewals expenditure required to deliver irrigation services over the next price path period; required revenue and price calculations; as well as a potential cost recovery change with implications for customer prices. Balancing what we heard from customers with the benefits and risks of these changes we propose to:

- recover renewals expenditure via a regulated asset base (RAB) methodology
- 2. refresh our Service and Performance Plans (S&PPs).

Further information relating to engagement outcomes is provided in the following section.

Proposed prices by tariff group

The prevailing price for 2024-25 is shown for comparison purposes with forecast prices for the review period. All discounts have been removed for ease of comparison. The green bars within the below chart reflect recommended irrigation prices for the price path period. Values shown at the top of the chart reflect cost-reflective prices for the charge. The grey bar element reflects the component of cost-reflective prices that Sunwater recovers via a community service obligation payment from the Queensland Government.

Prices reflect a RAB methodology.

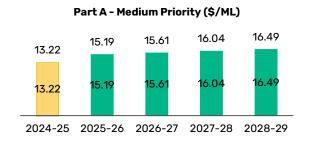
Legend:

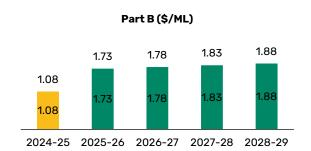
/ Irrigation price (gazetted)

■ / ■ Recommended irrigation price (proposed)

■ / ■ Cost reflective irrigation price (proposed)

Lower Fitzroy





Engagement

Sunwater contacted Lower Fitzroy irrigation customers multiple times during the development of the pricing proposal.

How we engaged

Over the course of the last price path Sunwater has implemented a series of initiatives to improve customer experience and enable us to better understand and meet customers' needs and expectations. These initiatives include the Sunwater Customer App, the Online Portal, the introduction of the Water Trading Board, a formalised complaints and feedback process, and the establishment of Customer Advisory Committee forums.

Reflecting this shift, Sunwater established a three-stage stakeholder engagement strategy for this price path to inform and consult with customers during the submission development process. We ensured every irrigation customer who wanted to engage could do so, by:

- contacting all seven customers in this scheme individually during Stage 1 to personally invite them to a face-to-face meeting in Rockhampton
 - of the seven customers in the scheme, one indicated their use was for stock and domestic purposes, and one was no longer farming
 - one indicated they would try to attend, however, no customers attended our Stage 1 session. As a result, the decision was made to offer online engagement for Stages 2 and 3 for those customers
- three online forums open to irrigation customers in all schemes.

We distributed and published project communication materials, including fact sheets and copies of presentations, to ensure all customers had the opportunity to:

- learn about how irrigation prices are set
- review draft future costs and prices
- learn about and provide feedback on proposed changes to:
 - Service and Performance plans
 - renewals expenditure recovery through irrigation price.





the Irrigation Customer Invoice Calculator



1 face-to-face meetings and 3 online meetings

What we heard

No irrigation customers were able to attend our Stage 1 meeting on the day. We contacted all customers after the scheduled meeting date to offer a copy of the presentation and fact sheet materials. One customer requested that copies be provided. No further feedback was received.

GoVote

One Lower Fitzroy customer responded to the online survey, representing approximately 14.3 per cent of eligible irrigation customers. Customers received multiple communications about the opportunity to participate from both Sunwater and the provider, GoVote. For a full explanation of the GoVote process and how Sunwater used this information to finalise its proposal, refer to the Customer Engagement chapter of Sunwater's pricing submission.

Table 1 Key customer interests

Forum details	Attendees	Key customer interests
Stage 1 engagement		
Forum: Face-to-face engagement with Lower Fitzroy customers	0	
Theme: Learn how irrigation prices are set and how you can be involved in influencing Sunwater's pricing submission to the QCA		
Forum: Teams webinar, all schemes invited Theme: Learn how irrigation prices are set and how you can be involved in influencing Sunwater's pricing submission to the QCA	12	How prices are set - general
Stage 2 engagement		
Forum: Teams webinar, <u>all schemes</u> invited Theme: Draft future prices and proposals for customer feedback	15	Community Service Obligation
Stage 3 engagement		
Forum: Teams webinar, <u>all schemes</u> invited Theme: Outline Sunwater's pricing proposal, having taken into account customer feedback and preferences	7	RAB v annuity

Other feedback

Sunwater did not receive any other feedback from Lower Fitzroy customers.

Proposal to change the method of renewal cost recovery

This proposal was put forward as a change to all water supply schemes. Considering feedback from all sources (including the GoVote results shown on **Figure 2**, **Figure 3** and **Figure 4**), and the benefits to be gained, Sunwater has included a shift to a RAB-based recovery of renewals expenditure as part of its submission.

Our full reasoning for adopting a RABbased renewals recovery proposal is outlined in Sunwater's pricing submission.

Proposal to refresh Service and Performance plans

This proposal was put forward as a change to all water supply schemes. Considering feedback from all sources, and the benefits to be gained, Sunwater proposes to adopt the refreshed S&PP format and process.

Our full reasoning is outlined in Sunwater's pricing submission.

Figure 5 reproduces the overall responses we received during our GoVote process.

Service standards

The current service standards that apply for the Lower Fitzroy scheme were included as part of our Stage 2 engagement. These are the customer service standards that drive the work we do, and influence operations, maintenance, and renewals expenditure in this scheme.

Figure 2 - How schemes responded to the RAB proposal - question and responses

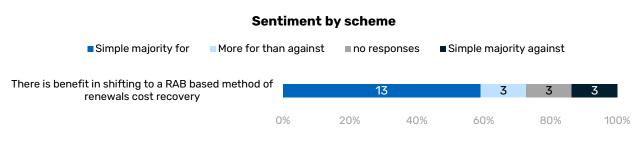


Figure 3 - How Lower Fitzroy responded to the RAB proposal - question and responses

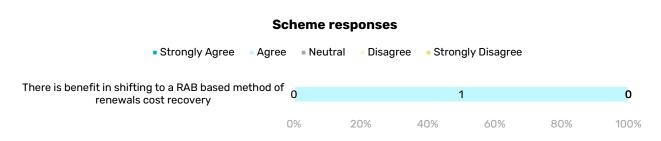


Figure 4 - How Sunwater's irrigation customers responded to the RAB proposal - question and responses

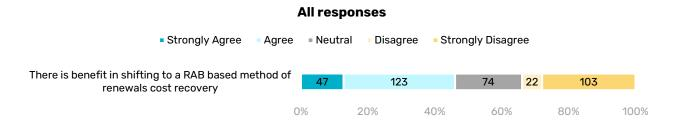


Figure 5 - How Sunwater's irrigation customers responded to the S&PP proposal - question and responses

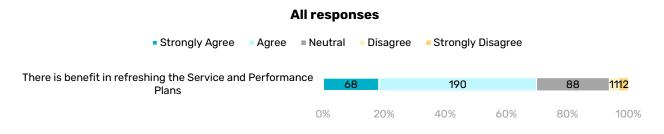


Table 2 - Service standards for Lower Fitzroy

Service standards	Standard	Target
Planned	For shutdowns planned to exceed 2 weeks	8 weeks
shutdowns – notification	For shutdowns planned to exceed 3 days	2 weeks
	For shutdowns planned to be less than 3 days	5 days
Unplanned shutdowns – duration	Unplanned shutdowns will be fixed so that at least partial supply can be resumed	48 hours
Unplanned shutdowns – notification	Affected customers will be notified of the likely duration of the interruption to supply	Within 24 hours of Sunwater learning of the event or by the end of the first business day following the event, whichever is the earlier
Maximum number of interruptions	Planned or unplanned interruptions per water year	10
Meter repairs	Faults causing restrictions to supply will be repaired	Within 1 working day
Complaints and Initial response (Acknowledge)		5 working days
enquiries	Resolve or provide written response	21 days

Expenditure focus

This section shows the final forecast operating expenditure (opex) and renewals expenditure for the Lower Fitzroy scheme.

Operating expenditure

Sunwater's opex forecast was developed using the base-step-trend methodology presented in our pricing submission.

Sunwater's proposed base year (2022-23 actuals after adjustments) of \$0.328M is shown on **Figure 6** and is \$0.07M (27 per cent) higher than the QCA's allowance for the same year (after adjustment for actual inflation).

Key drivers of this uplift include:

- contractors, which accounts for 26 per cent
- direct labour, which accounts for 53 per cent
- associated support costs, which accounts for 34 per cent.

These values are offset by an 11 per cent reduction in other expenditure (which includes land tax, rates and vehicle leasing, which was previously captured under support costs).

Operations and maintenance have been split into other direct costs, materials, contractors, and direct labour to better explain the drivers of higher costs.

Support costs include indirect activities (those that support a specific direct activity such as dam safety, pricing and regulation, and water planning); and local and corporate support, such as depots, local administration teams and offices, finance, payroll, procurement, human resources, information and communications technology, cybersecurity, and other necessary costs of doing business.

Price path opex forecast

The Lower Fitzroy opex forecast for the price path period is shown in **Table 4**.

The base-step-trend approach to develop our forecasts is described in detail in Sunwater's pricing submission. In summary, we take the base-year (**Figure** 6) and apply assumptions relating to inflation plus a step change in opex associated with our billing system renewal.

Table 5 shows how the relative mix of opex cost categories is changing under Sunwater's forecast prices.



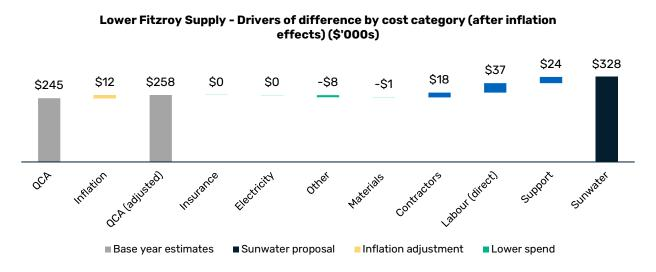
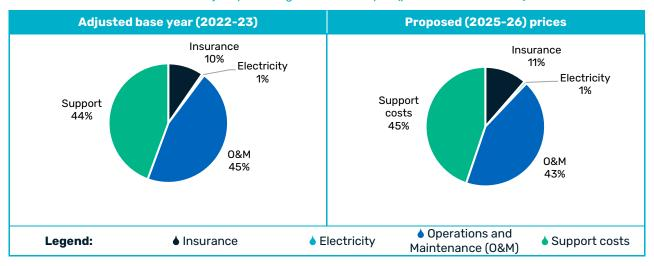


Table 3 - Lower Fitzroy opex forecasts for price path period ('000s)

Cost categories	2025-26	2026-27	2027-28	2028-29
Insurance	\$42.9	\$43.9	\$44.9	\$45.8
Electricity	\$2.7	\$2.8	\$2.8	\$2.9
Operations and maintenance ¹	\$162.4	\$166.4	\$169.9	\$173.3
Support costs	\$168.7	\$172.2	\$175.9	\$179.5
Opex - BST sub-total	\$376.8	\$385.3	\$393.5	\$401.4
Renewals opex	\$58.1	\$101.4	\$73.7	\$87.8
Opex total	\$434.9	\$486.7	\$467.3	\$489.2

Note 1: Includes preventative and corrective maintenance categories.

Table 4 - Relative contribution of major opex categories to total opex (prior to cost transfers)



For each dollar of total opex spent, the percentages shown reflect the cents the category contributes.

Renewals opex has been excluded as this is a new category that applies under a RABbased recovery of renewals expenditure.

Renewals (capital)

This section addresses actual renewals expenditure for the 2019-20 to 2022-23 period, forecasts for the remainder of the current pricing period (2023-24 to 2024-25) and forecasts relevant for the price path period. Sunwater's approach to the delivery and forecast of renewals expenditure is set out in our pricing submission.

Discussion of current period expenditure is presented with reference to the annuity funding methodology, while forecasts for the price path period refer to the RABfunding methodology.

As Sunwater's RAB-funding methodology is a proposal for assessment by the QCA and Government, the full forecast required for an annuity-funding methodology is presented for completeness.

Current period (plus roll-forward)

Sunwater expects to have delivered \$0.18M in renewals activities for the 2019-20 to 2024-25 period. The QCA allowance⁴ for the same period was \$0.24M. This is shown in **Table 5** which also includes the roll-forward of annuity expenditure from the QCA's 2018-19 closing balance to 30 June 2025.

Lower Fitzroy is forecast to have a negative annuity closing balance.

The opening RAB balance for the Lower Fitzroy Scheme has been set at \$0.097M, consistent with the approach set out in Sunwater's pricing submission.

Significant projects delivered (or forecast to be delivered) in this period (by value) are shown in **Table 6**.

Price path period

Sunwater's submission document describes in detail the way we have developed our renewals expenditure forecast for the next price path period. **Table 7** shows the forecast for Lower Fitzroy for the price path period, with a focus on the top five programs by aggregate spend. Each program forecast comprises a mix of capex and opex, with values separated at the bottom of the table used for the setting of prices.

A program comprises several individual projects that have common characteristics. For example, a valve replacement program will comprise multiple valve replacements over the period. The justification (need) for each project within a program is generally the same and similar approaches are typically adopted for the estimation of project costs.

The largest projects (outside major programs) forecast to be delivered in this period (by value) are shown in **Table 8**.

An additional \$0.255M in capital expenditure (not shown in **Table 7**) has been added to 2025-26 as the Lower Fitzroy portion of the \$42.4M whole-of-business project to renew Sunwater's billing system.

Table 5 - Current pricing period expenditure and renewals annuity roll-forward (\$'000s)

	2018-19	2019-20	2020-21	2021-22	2022-23	2023-24	2024-25
	Actual	Actual	Actual	Actual	Actual	Forecast	Forecast
			Current price path period				
Opening balance		-\$559.4	-\$569.6	-\$470.4	-\$360.3	-\$250.5	-\$109.3
Expenditure		\$0.0	-\$17.2	-\$10.6	-\$17.2	\$0.0	-\$138.2
Insurance proceeds							
Annuity Contribution		\$14.3	\$141.3	\$141.2	\$142.7	\$152.2	\$155.6
Interest		-\$24.5	-\$24.9	-\$20.6	-\$15.8	-\$11.0	-\$4.8
Closing Balance ¹	-\$559.4	-\$569.6	-\$470.4	-\$360.3	-\$250.5	-\$109.3	-\$96.6

Aggregate spend -\$183.1

Note 1: Closing balance for 2018-19 was set by the QCA at the last pricing review. The calculated (forecast) 2024-25 value is used to set the opening balance of the regulated asset base for the price path period.

⁴ Revenue Model issued by QCA with its Final Model (January 2020)

Table 6 - Significant projects (by value) delivered in this period (\$'000s)

Project name	Year	Value
21LFZ01 & 23LF01 Replace Vertical Lift Gate Eden Bann Weir	2021-23	\$36.5
21LFZ03-Study - Arc Flash - Lower Fitzroy	2022	\$11.3

Table 7 - Price path period - forecast renewals expenditure (\$'000s)

Category	2025-26	2026-27	2027-28	2028-29	Aggregate	Percentage
17. Arc Flash Program	\$108.1	\$67.0	\$0.0	\$0.0	\$175.1	31%
6. Safety and Security Assets Renewal Program	\$38.1	\$0.0	\$19.7	\$0.0	\$57.8	10%
12. Civil and Roads (inlet / outlet towers)	\$0.0	\$0.0	\$54.0	\$0.0	\$54.0	10%
5. Dam-Related Works program	\$47.7	\$0.0	\$0.0	\$0.0	\$47.7	8%
15. Minor Works	\$25.0	\$12.8	\$0.0	\$0.0	\$37.8	7%
Remaining programs	\$13.3	\$0.0	\$0.0	\$0.0	\$13.3	2%
Sub-total – programs	\$232.2	\$79.8	\$73.7	\$0.0	\$385.7	69%
Projects not captured in programs	\$0.0	\$88.6	\$0.0	\$87.8	\$176.4	31%
Total	\$232.2	\$168.4	\$73.7	\$87.8	\$562.1	100%
Capex	\$174.1	\$67.0	\$0.0	\$0.0	\$241.0	43%
Renewals opex	\$58.1	\$101.4	\$73.7	\$87.8	\$321.0	57%

Table 8 - Significant individual projects (by value) to be delivered during the price path period (\$'000s)

Project name	Year	Value	Percentage total
Refurbishment – Right Abutment Protection Works - Eden Bann Weir	2027	\$88.6	16%
Refurbish Protection Works - Eden Bann Weir 141.2Km - Abutments	2029	\$87.8	16%
Refurbish Access Crossing Culverts - Eden Bann Weir 141.2Km - Site Facilities	2028	\$54.0	10%
Install Boat Shed - Eden Bann Weir 141.2Km - Buildings	2026	\$47.7	8%

Beyond price path period

Expenditure beyond the price path is not relevant to the setting of prices for the 2025-26 to 2028-29 period under a RAB methodology. It is presented in **Figure 8** for completeness. This profile underpins the alternative annuity-base prices presented in the **Revenue and pricing** section of this summary.

Significant (by value) projects forecast for completion between 2029-30 and 2057-58 are shown in **Table 9**. Expenditure commencement dates are shown. For programs, expenditure will typically occur throughout the period.

Figure 7 - Expenditure by major program beyond the price path period (relevant under an annuity method of cost recovery)

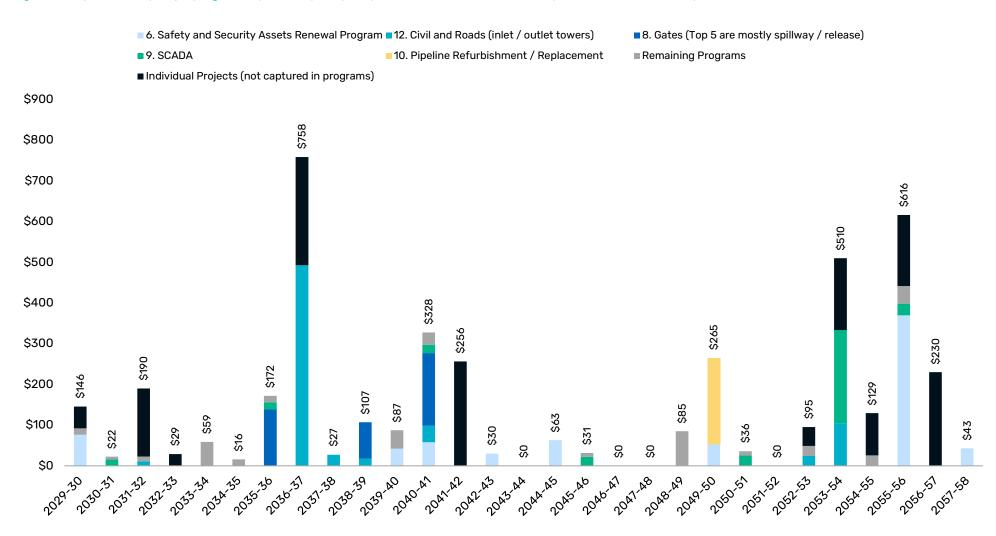


Table 9 - Key projects beyond the price path period (2029-30 to 2057-58) period (\$'000s)

Project name	Commencement year	Value	Percentage total
Refurbish Main Access Road - Eden Bann Weir 141.2Km - Site Facilities	2037	\$493	11%
Replace Outlet Collapsible Handrails - Eden Bann Weir 141.2Km - Outlet Works	2056	\$370	9%
Replace Control System - Eden Bann Weir 141.2Km - Electrical Equipment	2026	\$359	8%
Refurbish Pipework 450Mm - Eden Bann Weir 141.2Km - Main Wall	2050	\$212	5%
Refurbish Pavement - Eden Bann Weir 141.2Km - Site Facilities	2030	\$184	4%
Other	Varies	\$2,714	63%
Total		\$4,330	

Revenue and pricing

This section shows the final revenue requirement at scheme level. Values shown are prior to allocation to fixed (high or medium priority) or variable charges. These values represent Sunwater's estimate of the revenue required to continue to meet customer service standards and regulatory obligations under the current regulatory framework.

Revenue requirement

Table 10 brings together the price-path related expenditure building blocks. This includes a revenue offset building block as well as adjustments for the return of annuity positive balance funds (where applicable to a scheme), insurance review event funds and the QCA's review fee, which is applied only to irrigation entitlements.

Prices

As outlined above (and in detail in our pricing submission), Sunwater is proposing to shift to a RAB-based recovery of renewals expenditure. Prices under a RAB methodology are presented in the **Proposal in summary** section.

The following tables show recommended irrigation prices (by tariff group) for the price path period for both the RAB and annuity cost recovery methodologies. They also show the difference between the two to highlight the impact of the change on irrigators.

Lower Fitzroy

Recommended prices for the Lower Fitzroy tariff group are shown in **Table 11**.

Table 10 - Forecast revenue requirement (inclusive of revenue adjustments) (\$'000s)

Building block	2025-26	2026-27	2027-28	2028-29	Aggregate	Percentage
Price path related expendit						
Opex	\$376.8	\$385.3	\$393.5	\$401.4	\$1,557.0	78.0%
Renewals opex	\$58.1	\$101.4	\$73.7	\$87.8	\$321.0	16.1%
Capital returns	\$11.8	\$21.3	\$24.0	\$24.6	\$81.6	4.1%
Tax allowance	\$0.0	\$0.0	\$0.0	\$0.0	\$0.0	0.0%
Sub-total	\$446.6	\$508.0	\$491.2	\$513.8	\$1,959.6	98.2%
Revenue adjustments						
Insurance review	\$7.0	\$7.2	\$7.4	\$7.6	\$29.2	1.5%
QCA Fee ¹	\$1.8	\$1.8	\$1.9	\$1.9	\$7.4	0.4%
Sub-total	\$8.8	\$9.0	\$9.3	\$9.5	\$36.6	1.8%
Total	\$455.4	\$517.0	\$500.5	\$523.3	\$1,996.2	100.0%

Note 1: The QCA fee is apportioned to each scheme on the basis of irrigation entitlements.

Table 11 - Comparison of recommended prices - Lower Fitzroy tariff group

Charge	Methodology	2025-26	2026-27	2027-28	2028-29
Part A (\$/ML)	Proposed (RAB)	\$15.19	\$15.61	\$16.04	\$16.49
	Annuity	\$16.06	\$16.51	\$16.97	\$17.43
	Difference	-\$0.87	-\$0.90	-\$0.92	-\$0.95
Part B (\$/ML)	Proposed (RAB)	\$1.73	\$1.78	\$1.83	\$1.88
	Annuity	\$1.17	\$1.78	\$1.83	\$1.88
	Difference	+\$0.56	+\$0.00	+\$0.00	+\$0.00